


Instrukcija, jeb, ko darīt, ja:

JA NAV MATLAB PIEREDZES, BET GRIB SĀKT LIETOT MATLAB (KĀ IZVEIDOT MATLAB PROFILU)

JA MATLAB LIETOTS KĀDĀ NO RTU DATORKLASĒM, BET TAGAD VAJADZĪGS SAVĀ DATORĀ

19 soļu instrukcija noderēs abiem šiem gadījumiem.

- 1) Ienāciet <https://se.mathworks.com/academia/tah-portal/rigas-tehniska-universitate-31700660.html>.
- 2) Piespiediet “Sign in to get started”.

 <https://se.mathworks.com/academia/tah-portal/rigas-tehniska-universitate-31700660.html>


Rīgas Tehniskā Universitāte


MATLAB Access for Rīgas Tehniskā Universitāte

MATLAB and Simulink are:

- used by 100,000+ companies, from market leaders to startups
- referenced in 4 million+ research citations

Explore real-life examples of the technical achievements of MATLAB and Simulink users.






Get MATLAB and Simulink

Both are available through your school's license.

[See list of available products](#)

[Sign in to get started](#)

We will not sell or rent your personal contact information. See our [privacy policy](#).




Learn the Essentials, Build Skills


Find a format that's right for you. Free MATLAB and Simulink learning resources include interactive online courses, documentation and code examples, and to videos on product capabilities.

[View self-paced courses](#) | [Search documentation, examples, and videos](#)

- 3) Ja Jums jau ir izveidots @rtu.lv vai @edu.rtu.lv profils Mathworks tīmekļa vietnē, ielogojieties ar to. Ja nav, tad izveidojiet to, piespiežot “Create one”:

 **MathWorks Account**

To download MATLAB, you must have a MathWorks Account created with your university email address.



Email


No account? [Create one!](#)


By signing in, you agree to our [privacy policy](#).


[Next](#)


- 4) Jāaizpilda forma, ievadot savu RTU e-pasta adresi (Jūsu vards.uzvards@rtu.lv vai, ja esat students, tad vards.uzvards@edu.rtu.lv). Location izvēlēties Latvia, tāpat norādiet, vai esat pētnieks vai students.

Create MathWorks Account

Email Address 


 To access your organization's MATLAB license, use your work or university email.

Location 

Which best describes you? 

Are you at least 13 years or older? ☒ Yes ☐ No

- 5) Kad Jūsu konts ir izveidots, tas ir jāaktivizē Jūsu e-pastā (uz Jūsu e-pastu atnāks paziņojums). Kad konts aktivizēts, atkārtoti jāielogojas portālā <https://se.mathworks.com/academia/tah-portal/rigas-tehniska-universitate-31700660.html>, spiežot pogu “Sign in to get started”.



Get MATLAB and Simulink

Both are available through your school's license.

[See list of available products](#)

Sign in to get started

We will not sell or rent your personal contact information. See our [privacy policy](#).

- 6) Ja Jūs vēlaties lietot MATAB tiešsaitē, spiediet pogu “Use MATLAB ONLINE”.

License Center

Licenses | Trials | Prereleases | Users Contact support

✓ Your university's license is linked to your MathWorks Account.

Desktop. Online. Mobile.

Free through your school's license.

Get Started

HELPFUL RESOURCES

Manage your account information and your software in [My Account](#).
Read up on [installation and activation for users](#) or troubleshoot issues on the [support page](#).

ACCESS MATLAB ON THE WEB

» [Use MATLAB Online](#)

GET STARTED WITH FREE LEARNING RESOURCES

» [Explore Courses](#)

7) Ja vēlaties instalēt MATLAB uz sava datora, spiediet “Get started”

MathWorks

License Center

Licenses | Trials | Prereleases | Users Contact support

✓ Your university's license is linked to your MathWorks Account.

Desktop. Online. Mobile.

Free through your school's license.

Get Started

HELPFUL RESOURCES

Manage your account information and your software in [My Account](#).
Read up on [installation and activation for users](#) or troubleshoot issues on the [support page](#).

ACCESS MATLAB ON THE WEB

» [Use MATLAB Online](#)

GET STARTED WITH FREE LEARNING RESOURCES

» [Explore Courses](#)

8) Pēc tam – “Install MATLAB”

matlab.mathworks.com

B Search Help Center

» Open MATLAB Online

Install MATLAB

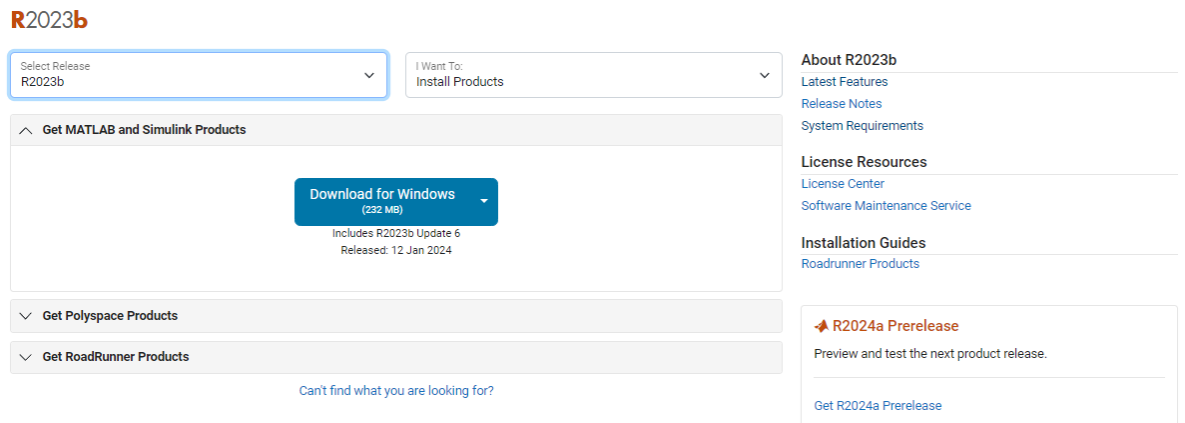
tation

Answers

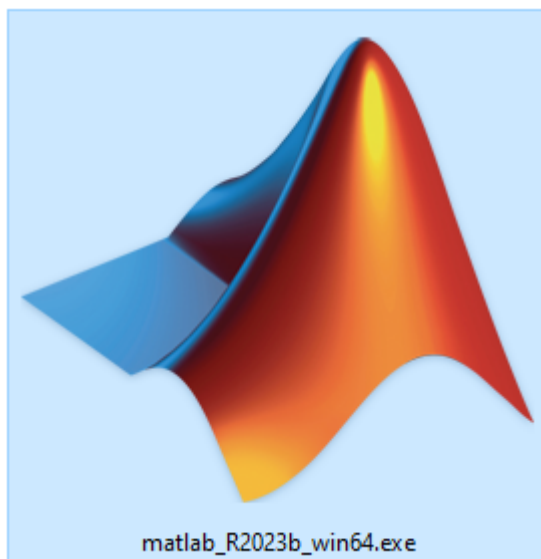
inge

This is where you will find your recent files and folders.
Open MATLAB Online to add content and get started.

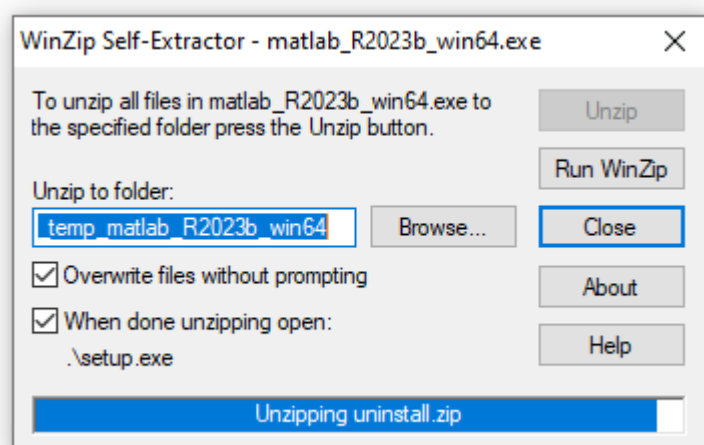
9) Izvēlieties versiju un operētājsistēmu un lejupielādējiet instalācijas failu.



10) Kad fails ir lejupielādēts, atveriet to, nospiežot uz tā divas reizes.

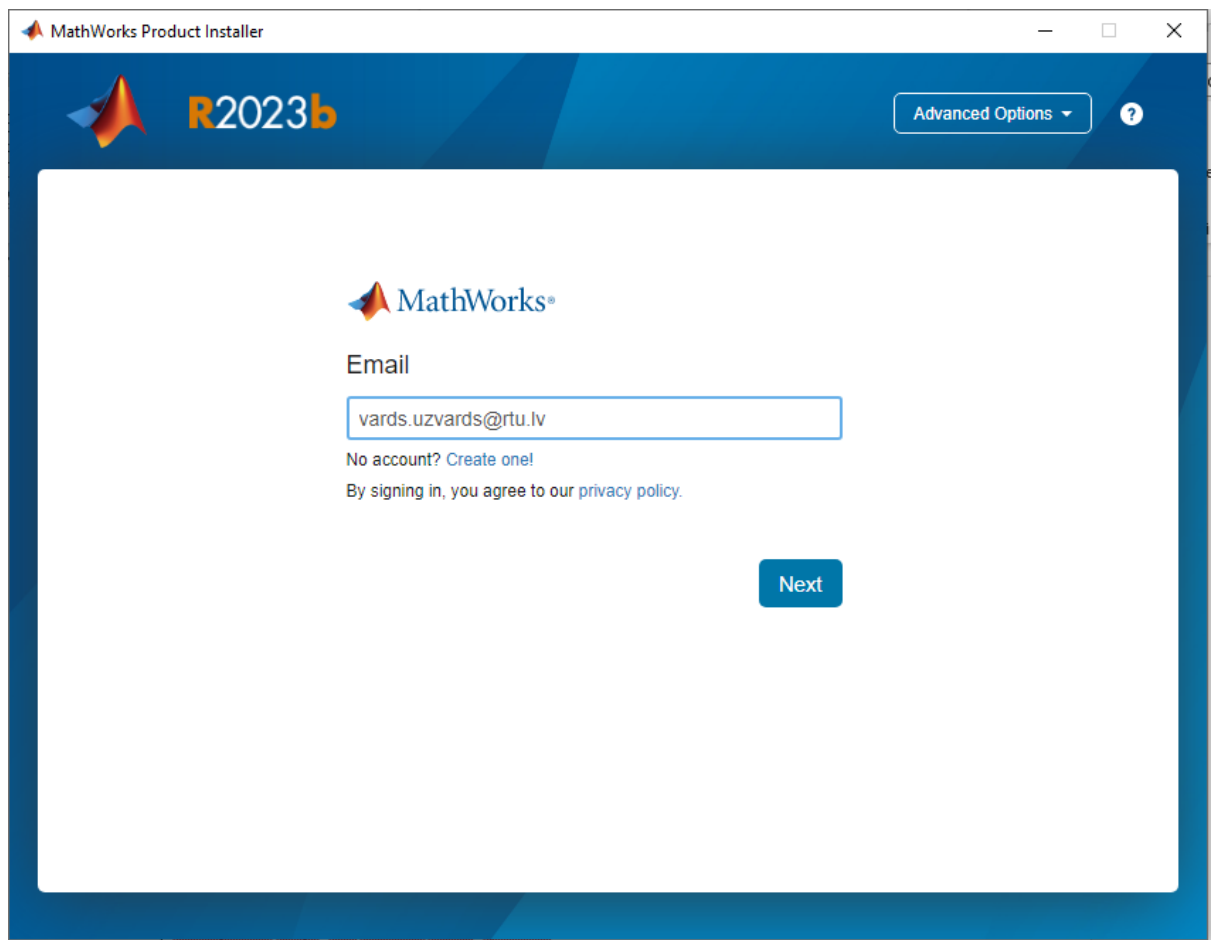


11) Uzgaidiet, kad beigsies failu atarhivēšana

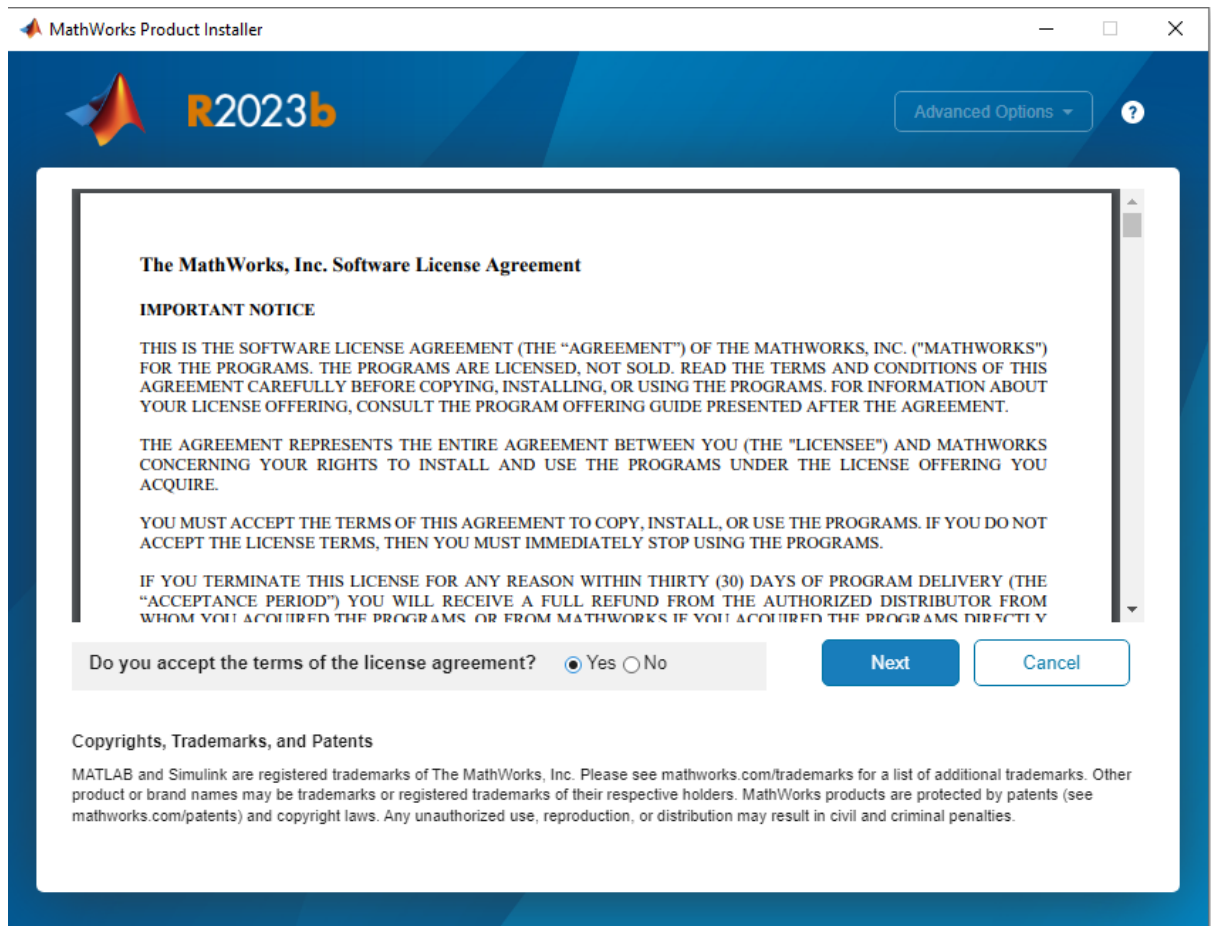


12) Piespiediet pogu “Yes”, kad jautā, vai jūs gribētu, lai šī programma mainītu datora saturu.

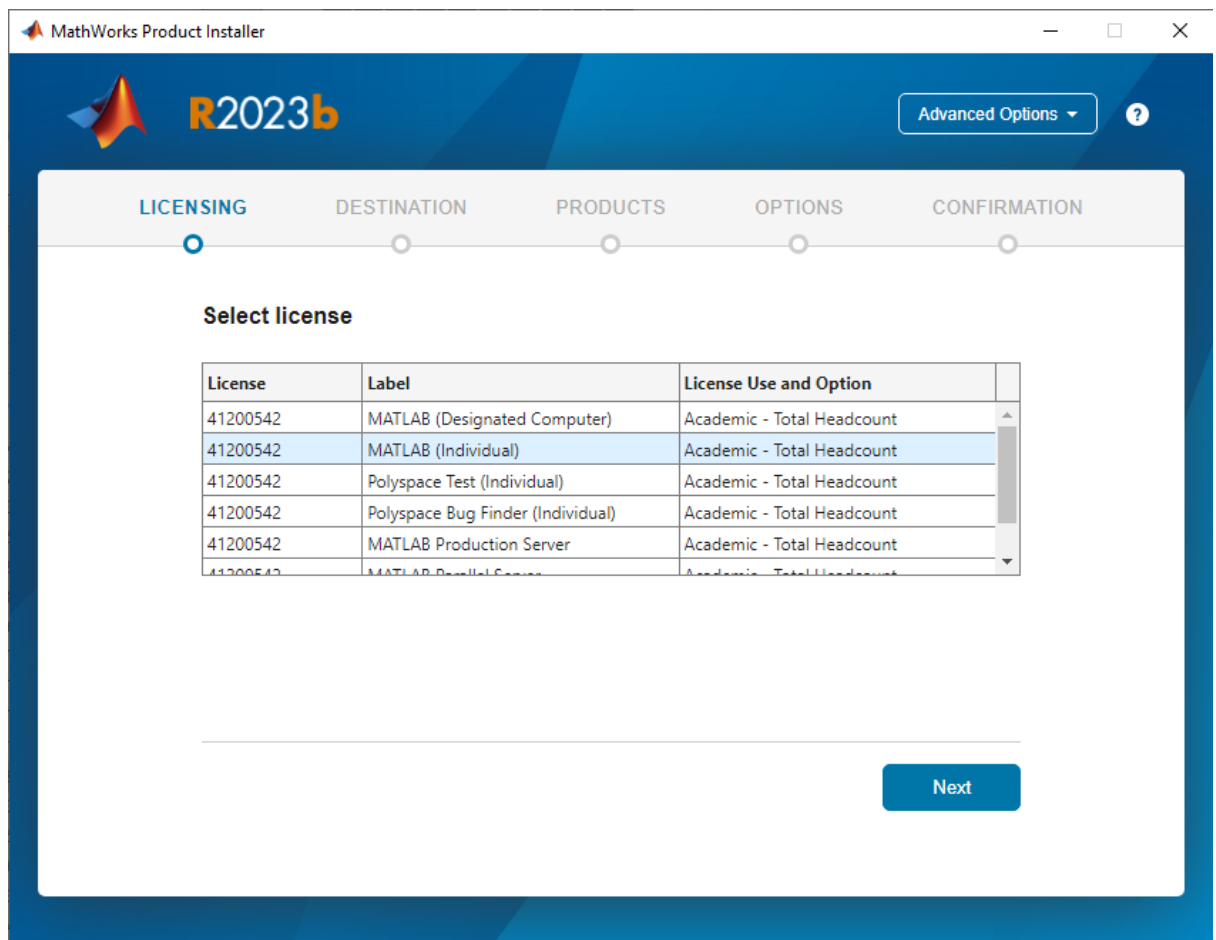
13) Ielogojieties ar savu @rtu.lv vai @edu.rtu.lv e-pastu, kuru izmantojat Mathworks tīmekļa vietnē.



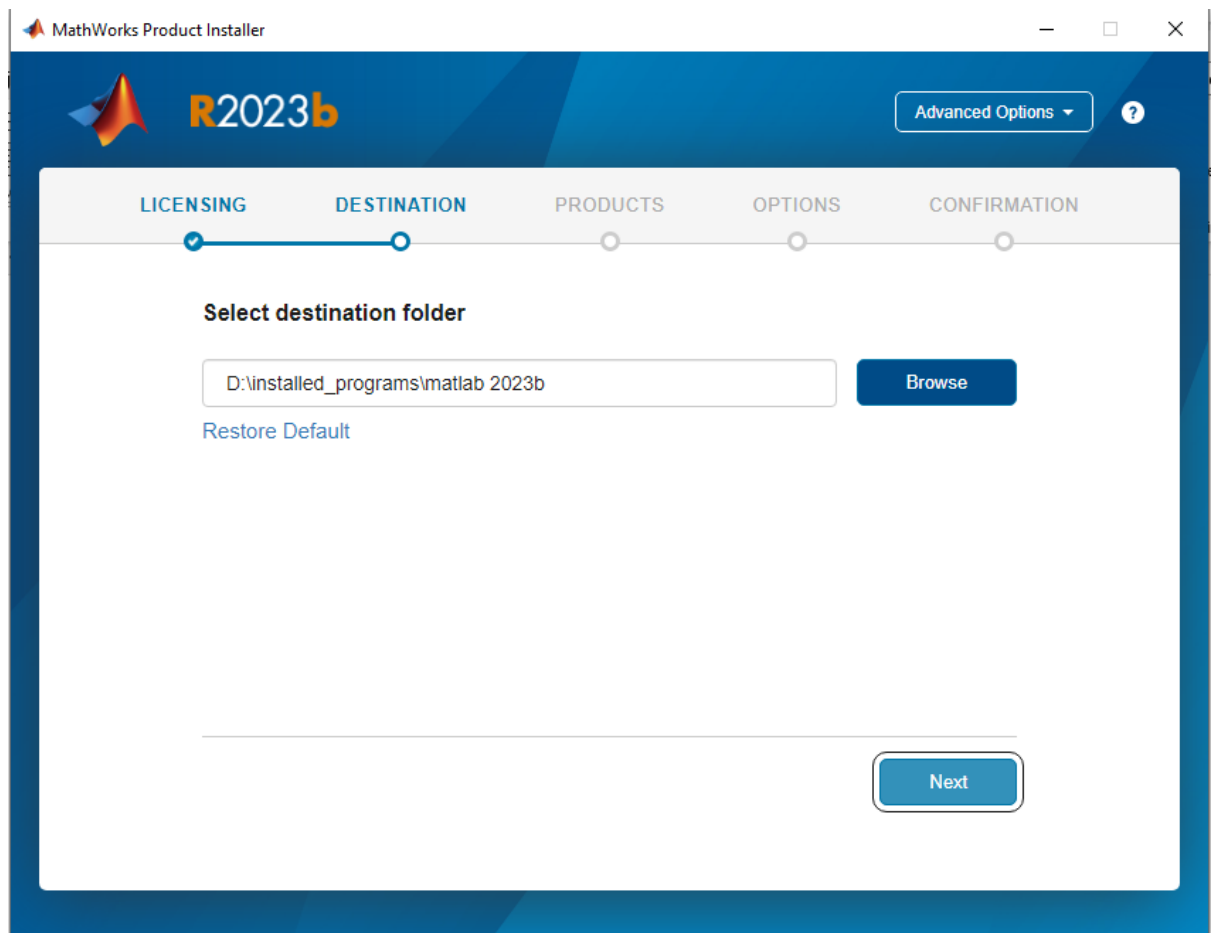
14) Pieņemiet licencēšanas nosacījumus, piespiežot “YES”. Tad spiediet “Next”.



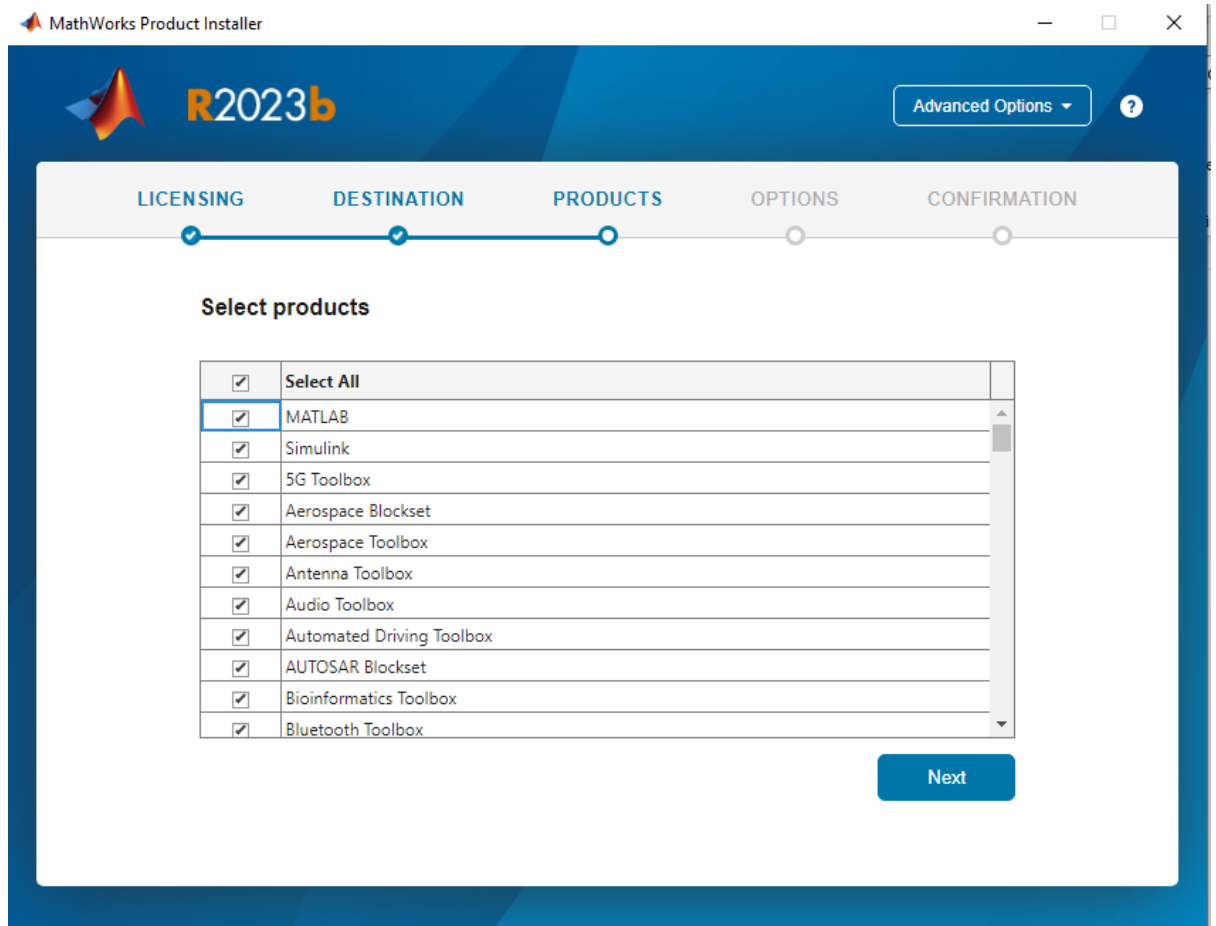
- 15) Izvēlieties licenci "MATLAB (Individual)" studentiem un pētniekiem vai "Designated Computer", ja vēlaties instalēt MATLAB datorklasi.



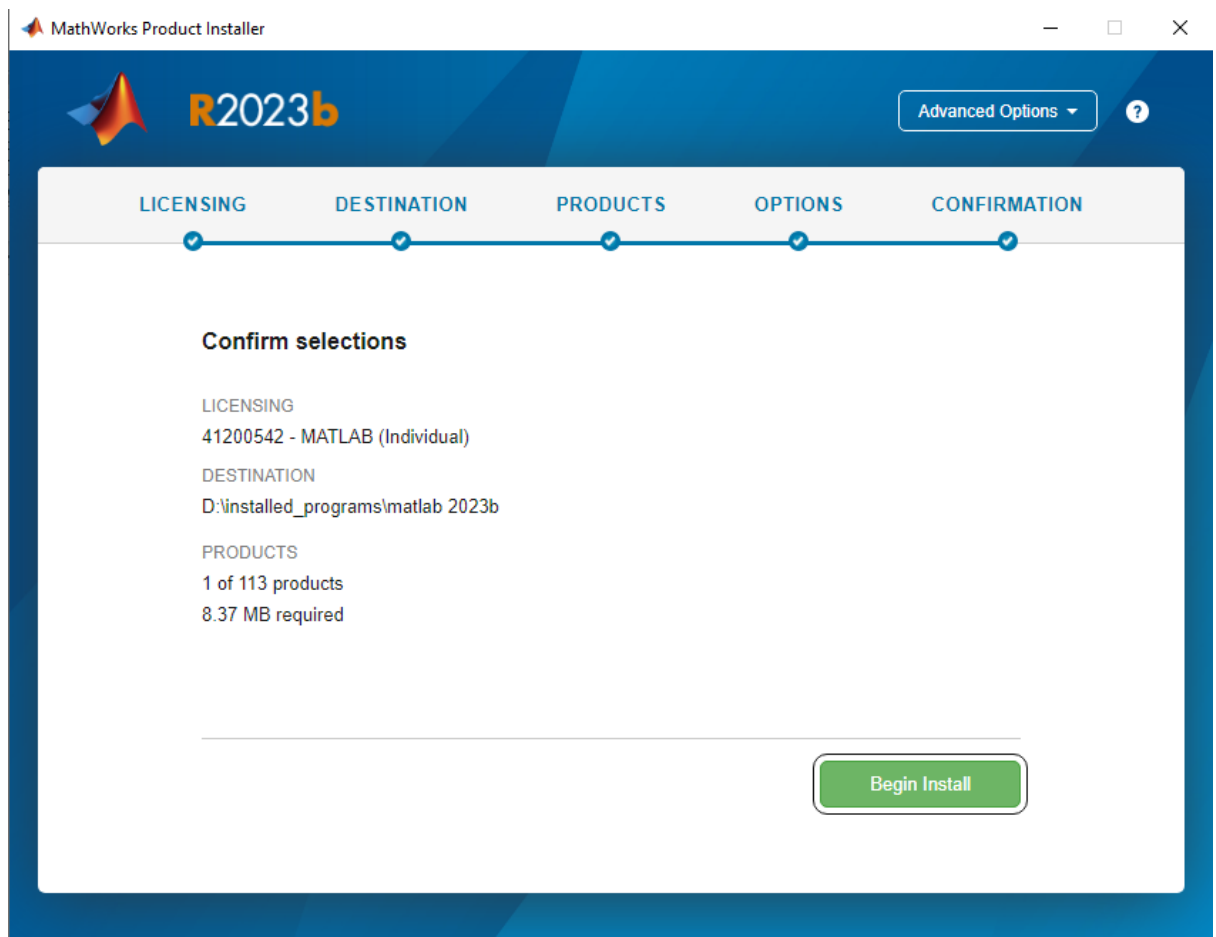
16) Kad izvēle veikta un esat izvēlēties, kur instalēt failus, spiediet “Next”.



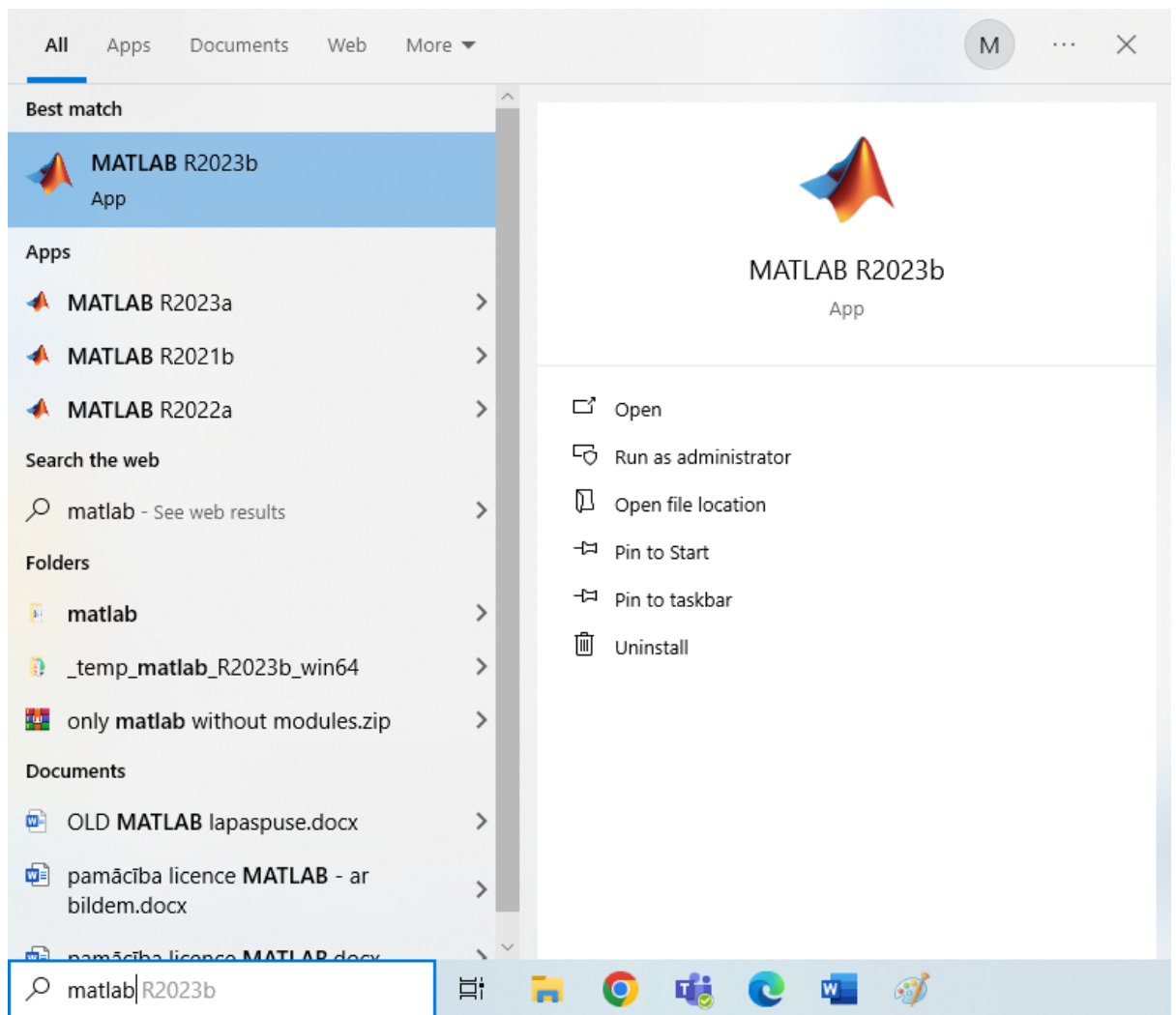
17) Izvēlieties vajadzīgos moduļus



18) Spiediet pogu "Install"



- 19) Pēc instalācijas veikšanas, atveriet MATLAB, ievadot savu lietotājvārdu (vards.uzvards@rtu.lv vai vards.uzvards@edu.rtu.lv) un izmantojiet paroli, ar kuru reģistrējāties Mathworks tīmekļa vietnē.





R2023b

Advanced Options ▾



Email

vars.uzvars@rtu.lv

No account? [Create one!](#)

By signing in, you agree to our [privacy policy](#).

Next